

Columbia's Utilitruck is Built For Work on college campuses, park systems, military bases or industrial complexes. With zero emissions, your Utilitruck is even friendly to indoor environments!

Frequently used in commercial fleets, you can rest assured the Utilitruck will also have a positive impact on your bottom line!

The Utilitruck is engineered for safety, with 4-wheel hydraulic brakes, an AC-powered drive system, and automotive-grade lighting, controls and steering.



- Hard Door Cab
- Aluminum Van Enclosure
- 3 Utility Strobe Light



## BUILT FOR WORK

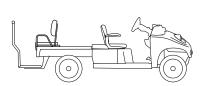




Dimensions		<b>Power Train</b>	
Width:	47 in.	Motor:	48-volt, AC induction, NEMA class H temperature rated
Step Height:	12.5 in.	Batteries:	Eight, 6-volt, 232 amp hour, 122 minute, deep cycle
Ground Clearance:	7.5 in.	Controller Rating:	450 amp
Performance		Chassis	
Max Speed:	19 MPH	Brakes:	4 Wheel hydraulic, front discs, rear drums, automatic parking brake
Range <sup>1</sup> :	Up to 40 miles	Suspension:	Front – Double A-arm independent coil spring over shock absorbers Rear– Independent leaf springs with rubber helper springs

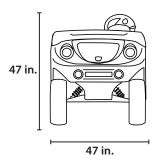


2X	2 Passengers
Length:	113 in.
Wheel Base:	74 in.
Turning Radius:	219 in.
Rated Capacity 2:	1,000 lbs.
Vehicle Weight:	1,500 lbs.

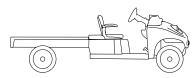


Tires:

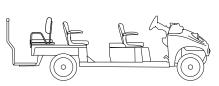
2+2	4 Passengers
Length:	131 in.
Wheel Base:	74 in.
Turning Radius:	219 in.
Rated Capacity 2:	1,000 lbs.
Vehicle Weight:	1,600 lbs.



205/65-10 10-ply DOT rated tire



2XL	2 Passengers		
Length: 137 in.			
Wheel Base:	98 in.		
Turning Radius:	304 in.		
Rated Capacity 2:	1,500 lbs.		
Vehicle Weight:	1,650 lbs.		



4+2	6 Passengers
Length:	155 in.
Wheel Base:	98 in.
Turning Radius:	304 in.
Rated Capacity 2:	1,500 lbs.
Vehicle Weight:	1,800 lbs.



4 Passengers
137 in.
98 in.
304 in.
1,500 lbs.
1,750lbs.

Features, options, specifications, color availability and model designation are subject to change without notice. Some vehicles are pictured with options that may be available at extra cost or may not be available on some models. Ask your dealer about the availability of options and verify that the vehicle you order includes the equipment you require.

1 Range will vary depending on temperature, grade, payload and driving style. | 2 Rated Capacity Includes personnel, cargo, options and accessories.

All specifications are subject to change without notice.

## Columbia Vehicle Group, Inc.







**TOMBERLIN** 









TOW UP TO 1,500 LBs



Columbia's Utilitruck is Built For Work on college campuses, park systems, military basesor industrial complexes. With zero emissions, your Utilitruck is even friendly to indoor environments!



Frequently used in commercial fleets, you can rest assured the Utilitruck will also have a positive impact on your bottom line!

The Utilitruck is available as a low-speed-vehicle, and is engineered for safety, with 4-wheel hydraulic brakes, an AC-powered drive system, and automotive-grade lighting, controls and steering. <sup>2</sup>







- 1 Ladder Rack
- 2 Back-up Camera
- 3 2nd Row Seat



## BUILT FOR WORK







**Power Train** 

Width: 60 in. w/ Mirrors Motor: 48-volt, AC induction, NEMA class H temperature rated Step Height: 12.5 in. **Batteries:** Eight, 6-volt, 232 amp hour, 122 minute, deep cycle **Controller Rating: Ground Clearance:** 7.5 in. 450 amp

**Performance** Chassis

> Max Speed: Brakes: **25 MPH** 4-wheel hydraulic, front discs, rear drums, automatic parking brake

Front – Double A-arm independent coil spring over shock absorbers Suspension: Range 1: Up to 40 miles Rear-Independent leaf springs with rubber helper springs

> 205/65-10 10-ply DOT rated Tires:



2X 2 Passengers

Length: 113 in.

Wheel Base: 74 in.

**Turning Radius:** 219 in.

1,000 lbs. Rated Capacity 2:

Vehicle Weight: 1,600 lbs.



2+2 | 4 Passengers

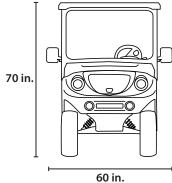
Length: 131 in.

Wheel Base: 74 in.

**Turning Radius:** 219 in.

900 lbs. Rated Capacity<sup>2</sup>:

Vehicle Weight: 1,700 lbs.





2XL 2 Passengers

Length: 137 in.

Wheel Base: 98 in.

**Turning Radius:** 304 in.

Rated Capacity 2: 1,250 lbs.

Vehicle Weight: 1,750 lbs.



4+2 6 Passengers

Length: 155 in.

Wheel Base: 98 in.

**Turning Radius:** 304 in.

Rated Capacity 2: 1,100 lbs.

Vehicle Weight: 1,900 lbs.



4X 4 Passengers

Length: 137 in.

Wheel Base: 98 in.

**Turning Radius:** 304 in.

Rated Capacity 2: 1,150 lbs.

Vehicle Weight: 1,850 lbs.

Features, options, specifications, color availability and model designation are subject to change without notice. Some vehicles are pictured with options that may be available at extra cost or may not be available on some models. Ask your dealer about the availability of options and verify that the vehicle you order includes the equipment you require. <sup>1</sup> Range will vary depending on temperature, grade, payload and driving style. | Rated Capacity Includes personnel, cargo, options and accessories. <sup>2</sup>The Summit Utilitruck may be equipped as a street legal vehicle which meets or exceeds the requirements of NHTSA CFR title 49-571.500 Check with your local municipality for specific laws and regulations for LSV vehicles.

## Columbia Vehicle Group, Inc.







**TOMBERLIN**